# EXPERIMENTAL STUDY ON CI ENGINE PERFORMANCE USING BIO DIESEL BLENDS

<sup>1</sup>P.V.Ramana, <sup>2</sup> C.Balaram, <sup>3</sup>A.SharatKumar, <sup>4</sup>P.RamanathReddy Research Scholar –Mechanical –JNTU Anantapur (A.P) –India Asst.Professor(Mech)Nalla MallaReddy Engineering College-Hyderabad-Telengana-India Asst.Professor(Mech)Nalla MallaReddy Engineering College-Hyderabad-Telengana-Idia Asst.Professor (Mech)Nalla MallaReddy Engineering College-Hyderabad-Telengana-Idia

#### ABSTRACT:

Internal combustions engines are using petroleum products as a fuel for its running. Due to urbanization and increased population usage of no. of automobiles increased and consumption of petroleum products increased so continuous demand for the energy consumption increased from year to year as a result reserves of petroleum product are depleting in a faster rate. If this trend continuous in the same way entire world may face problem with shortage of petroleum products. Therefore it is necessary to find alternative fuels to be used in the standard internal combustion engine to bridge this gap of increased consumption. Simultaneously it is necessary to improve the combustion engine in terms of fuel efficiency and emissions. As we know so far petroleum based fuels are giving higher efficiency as compared with alternative fuels so to reduce the fuel consumption strict measures to be adopted to control the consumption and also alternative fuels to be developed to mix with the petroleum fuels so that petroleum product reserves will go for longer period and it will meet with increased demand. Otherwise once these fossil fuels are consumed means again it won't exist in nature because of its non renewable nature. So in this paper focus is given to increase the existence of non renewable fuels by reducing its consumption with addition of suitable proportions of bio-fuels. In that context importance is given one is to improve the technology to increase the kilometers per hour of unit fuel consumption by improving the suitable modifications in the engine design and other is reducing the fuel consumption by adding renewable blends so petroleum products may last for several years. Here an experimental attempt is being made to reduce the consumption of fossil fuels (petroleum products) by adding bio-diesel blends of small quantities of renewable fuels. It will help to reduce the consumption of petroleum products hence longer period of reserves may be achieved. More over biodiesels are bio degradable, eco-friendly, on toxic and clean burning In this experimentation an attempt to mix the cotton seed oil of different proportions with diesel on a single cylinder diesel engine conducted and various performances are studied in keeping view of reduce the consumption quantity and environmental safety by controlling the exhaust emissions

Bio-diesel has gained much attention in recent years due to the increasing environmental awareness. It is produced from renewable resources and, more importantly, is a clean burning fuel that does not contribute to the net increase of carbon dioxide.

Key words: bio-diesel, cotton seed oil, petroleum products, B10, B20, B30, Transesterification

#### **1. INTRODUCTION**

Bio-diesel fuel for diesel engines is produced from cotton seed oil, vegetable oil or animal fat by the chemical process of etherification. This paper presents a brief study of diesel engine performance and an overview of biodiesel, including performance characteristics, economics, and potential demand. The performance and economics of biodiesel are compared with that of petroleum diesel.

Rudolph Diesel, the inventor of the Diesel engine experimented with fuels ranging from powdered coal to peanut oil. In the early 20th century and ultimately successes to burn petroleum distillate in diesel engines because it was cheap and plentiful of fuel at that time. In the late 20th century, the cost of petroleum increased in faster rate i.e in the period of 15 years cost increased 15 times more to the previous cost and at the same rate fuel reserves are depleting, and by the late 1970s there was renewed interest in biodiesel to prolong the availability so Commercial production of biodiesel began in the United States in the 1990.

#### 2.0 PREPARATION OF BIODIESEL

. The process of converting vegetable oil to biodiesel Fuel is called Transesterification. Chemically Transesterification means taking a triglyceride molecule or a complex fatty acid, neutralizing the free fatty acid, removing the glycerin and creating an alcohol ester. This is accomplished by mixing methanol with sodium hydroxide to make sodium methoxide. This liquid is then mixed into the vegetable oil. After the mixture has settled, glycerin is left on the bottom and methyl esters or bodies is left on top and is washed and filtered. The final product biodiesel Fuel when used directly in a diesel engine will burn up t o 75% cleaner than mineral oil Diesel fuelA variety of bio-liquids can be used to produce biodiesel. The main plants whose oils have been considered as feed stocks for bio fuel are soyabean oil, cotton seed oil, rapeseed oil, palm oil, sunflower oil and jatropha oil. Others in contention are mustard, hemp, castor oil, waste vegetable oil, and in some cases even algae. There is going on research into finding more suitable crops

Notation	Blend name	Fuel quantity(m l)	Bio-diesel quantity (ml)	Diesel quantity (ml)
CSO10	B10	1000	100	900
CSO20	B20	1000	200	800
CSO30	B30	1000	300	700

Table 1: quantity of Bio-diesel prepared



## CSO=cotton seed oil



#### Fig 1: prepared samples of bio diesel blends and diesel Table 2: Blends of Biodiesel

Biodiesel	Petrodiesel	Туре		
10% Biodiesel	90% Petrodiesel	B10		
20% Biodiesel	80% Petrodiesel	B20		
30% Biodiesel	70% Petrodiesel	B30		
50% Biodiesel	50% Petrodiesel	B50		
85% Biodiesel	15% Petrodiesel	B85		



## 2.4 The major advantages of bio diesels

- It is neither harmful nor toxic to humans, animals, soil or water
- It is neither flammable nor explosive, and does not release toxic gases
- It is easy to store, transport and handle
- It does not cause damage if accidentally spilt
- Its handling does not require special care to be taken
- It is a recyclable form of energy
- It does not have adverse ecological effects when used

Table 3: comparisons of oil properties

Property	Diesel	CEO	CS10	CS20	CS30
Property Heating value(kJ/kg)	43000	<b>CSO</b> 39648	42308	42116	41834
Carbon residue (% by weight)	<0.35	0.42	0.39	0.38	0.36

Density (g/cc)	0.815	0.850	0.830	0.852	0.862
Kinematic Viscosity(cSt)	3.5	6.0	4.68	4.87	5.05

Table 4: properties of diesel and cotton seed oil

S.NO	Property	Diesel	Cotton seed
1	Higher Calorific Value	43,000 kJ/kg	39,648 kJ/kg
2	Flash Point	44 <sup>0</sup> C	234 <sup>0</sup> C
3	Fire Point	49 <sup>0</sup> C	192 <sup>0</sup> C
4	Viscosity	0.278 poise	2.52 poise

## **3.0 EXPERIMENTAL SETUP**

This experimental work is to investigate the performance of single cylinder 4-stroke diesel engine connected to eddy current dynamometer fuelled with cottonseed oil (10%, 20%, 30%) as bio-diesel blends with diesel fuel under different load conditions and constant engine running speed. The performance parameters consists of BP, MFc, SFc, BTHE, BSFC etc. there are several ways of producing bio diesels from bio fuels (edible and non edible oils ,animal fats)



Fig: 2 shows EGR set to the Single cylinder Diesel Engine

## **3.1. Engine specification:**

 Table 5: Engine specifications

Туре	4-stroke, single cylinder diesel engine
make	kirloskar av-1
rated power	3.7 kw, 1500 rpm
bore and stroke	80 mm×110 mm
compression ratio	16.5:1
cylinder capacity	553 cc
dynamometer	electrical-ac alternator
cylinder pressure	range:2000 psi or 140.000 bars
orifice diameter	15 mm
starting	auto start
cooling	water cooled



## **3.2 performance test readings**

Table 6: Engine performance test readings at different loads of Pure Diesel

Load	$T_1$	$T_2$	T <sub>3</sub>	$T_4$	<b>T</b> 5	<b>T</b> <sub>6</sub>	Speed	Time
(Kg)	(°c)	(°c)	(°c)	(°c)	(°c)	(°c)	(RPM)	(Sec)
1	33	31	87	34	33	34	1543	100
2	29	31	162	37	36	37	1523	70
2	20	20	010	20	20	40	1 400	50
3	29	32	210	39	38	40	1498	56
T 11	7	DC			1.	1 D 10		

Table 7: Engine Performance test Readings with B10

Load	$T_1$	$T_2$	<b>T</b> <sub>3</sub>	$T_4$	<b>T</b> <sub>5</sub>	$T_6$	Speed	Time
(Kg)	(°c)	(°c)	(°c)	(°c)	(°c)	(°c)	(RPM)	(Sec)

1	30	32	82	35	34	35	1540	106
2	30	33	152	38	37	38	1520	71
3	30	33	209	40	39	41	1496	56

Table 8: Engine Performance test Readings with B20

Load	$T_1$	T <sub>2</sub>	T <sub>3</sub>	$T_4$	T5	T <sub>6</sub>	Speed	Time
	(°c)	(°c)	(°c)	(°c)	(°c)	(°c)	(RPM)	(Sec)
(Kg)								
1	34	35	210	41	41	42	1533	108
2	34	35	207	42	41	42	1519	72
3	34	35	232	43	42	44	1492	58

 Table 9: Engine Performance test Readings with B30

Load	<b>T</b> <sub>1</sub>	T <sub>2</sub>	<b>T</b> <sub>3</sub>	$T_4$	<b>T</b> <sub>5</sub>	T <sub>6</sub>	Speed	Time
	(°c)	(°c)	(°c)	(°c)	(°c)	(°c)	(RPM)	(Sec)
(Kg)		_					1.0	
1	34	34	116	37	36	- 37	1530	105
2	34	34	154	39	39	40	1511	71
3	34	35	219	42	41	43	1486	57

## 4.0 ENGINE PERFORMANCE EVUALATION -RESULTS

The performance of engine is calculated by using formulae presented in **section 4.1 to 4.9** the obtained results are presented in following tables from table 10 to table 13. The calculating steps followed are same for every sample and calorific values, specific gravity density of each fuel should be considered and tabulated.

## 4.1 Performance values of pure diesel

Calorific Value = 42500 KJ/Kg, Frictional power = 1.30 KW, Density =  $0.82 \text{ Kg/m}^3$ .

Table 10: calculated engine performances for pure diesel

Load	Speed	B P	M <sub>fc</sub>	$S_{fc}$	$\eta$ bth	I P	$\eta_{Ith}$	ηMech	ηvol
(Kg)	(RPM)	(kW)	Kg/hr	Kg/kWh	(%)	(kW)	(%)	(%)	(%)
1	1543	1.16	0.531	0.4577	18.50	2.46	39.24	47.15	67.20
2	1523	2.62	0.787	0.3003	28.19	3.92	42.19	66.83	68.33
3	1498	3.44	1.054	0.306	27.71	4.74	38.09	72.57	69.47

## 4.2 Performance values of B10 (90% diesel + 10% cotton seed oil)

Calorific Value = 41900 KJ/Kg, Frictional power = 1.32 KW, Density =  $0.8225 \text{ Kg/m}^3$ . Table 11: calculated engine performances for bio-diesel blend B10

Load	Speed	B P	$M_{fc}$	$\mathbf{S}_{\mathrm{fc}}$	$\eta_{\mathrm{bth}}$	I P	$\eta_{Ith}$	η <sub>Mech</sub>	ηvol
(Kg)	(RPM)	(kW)	Kg/hr	Kg/kWh	(%)	(kW)	(%)	(%)	(%)
1	1540	1.14	0.55	0.482	17.8	2.46	38.429	46.34	61.08
2	1520	2.59	0.822	0.3173	27.07	3.91	40.86	66.24	61.88
3	1496	3.40	1.04	0.3058	28.08	4.72	38.99	72.033	62.87

4.3 Performance values of B20 (80% diesel + 20% cotton seed oil)

Calorific Value = 41460 KJ/Kg, Frictional power = 1.33 KW, Density = 0.826 Kg/m<sup>3</sup>.

Load	Speed	B P	M <sub>fc</sub>	S <sub>fc</sub>	$\eta_{bth}$	I P	$\eta_{Ith}$	η <sub>Mech</sub>	ηvol
(Kg)	(RPM)	(kW)	Kg/hr	Kg/kWh	(%)	(kW)	(%)	(%)	(%)
1	1533	1.12	0.54	0.4821	18.00	2.45	31.395	45.714	67.72
2	1519	2.56	0.821	0.3207	27.075	3.89	41.141	65.809	68.87
3	1492	3.371	1.01	0.270	28.98	4.70	40.406	71.72	70

 Table 12: calculated engine performances for bio-diesel blend B20

## 4.4 Performance values of B30 (70% Diesel + 30% Cotton seed oil)

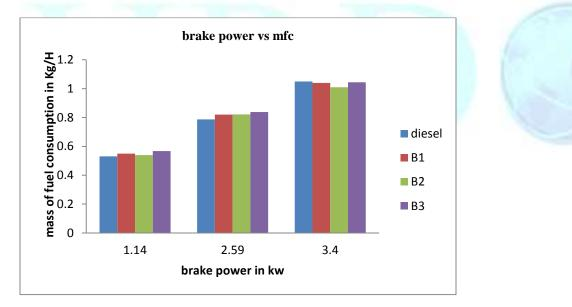
Calorific Value = 40870KJ/Kg, Frictional power = 1.34 KW, Density = 0.827 Kg/m<sup>3</sup>.

Load	Speed	B P	$M_{fc}$	S <sub>fc</sub>	$\eta_{bth}$	ΙP	$\eta_{\mathrm{Ith}}$	$\eta_{Mech}$	$\eta_{Vol}$
(Kg)	(RPM)	(kW)	Kg/hr	Kg/kWh	(%)	(kW)	(%)	(%)	(%)
1	1530	1.10	0.567	0.5154	17.08	2.49	38.68	44.17	77.77
2	1511	2.54	0.838	0.3299	26.69	3.88	40.78	65.46	78.73
3	1486	3.34	1.044	0.312	29.16	4.68	39.48	71.36	80.08

 Table 13: calculated engine performances for bio-diesel blend B30

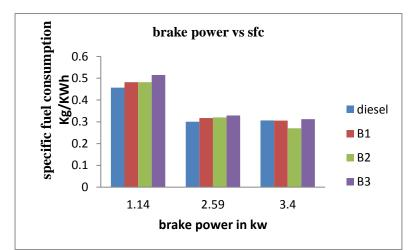
## **5.0 ENGINE PERFORMANCE CURVES**

#### 5.1 Brake power on X-axis and Mass of Fuel Consumption on Y-axis

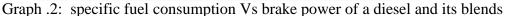


Graph 1: mass of fuel consumption Vs brake power of a diesel and its blends

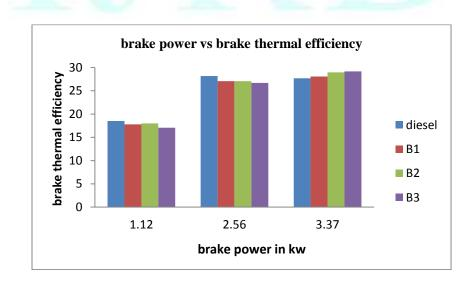
Graph 1: shows the variation in mass of fuel consumption with the change in brake power. For all blends and diesel tested, MFC increased with increase in brake power. Brake power vs mass of fuel consumption graphs are drawn at different brake power and observed the pure diesel mass of fuel consumption is low compared with the biodiesel blends.



5.2 Brake power on X-axis and Specific Fuel Consumption on Y-axis



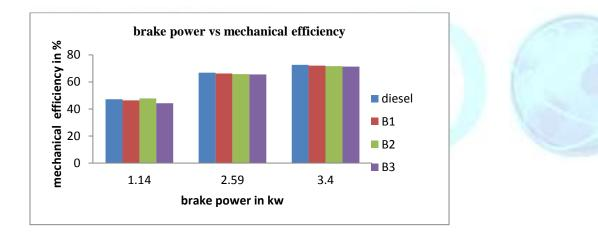
Graph 2: shows the variation in brake specific fuel consumption with the change in brake power. For all blends and diesel tested, SFC decreased with increase in brake power. In case of biodiesel mixtures, the BSFC values were determined to be higher than that of diesel fuel. This trend was observed owing to the fact that biodiesel mixtures have a lower heating value than doe's diesel fuel, and thus more biodiesel mixtures is required for the maintenance of a constant power output. It is well known that brake specific fuel consumption is inversely proportional to the brake thermal efficiency.



#### 5.3 Brake power on X-axis and Brake Thermal Efficiency on Y-axis

Graph 3: Break thermal efficiency Vs brake power of a diesel and its blends.

Graph 3: shows the variation in brake thermal efficiency (BTE) with the change in brake power. In all cases, brake thermal efficiency increases with an increase in brake power. It is also observed that diesel exhibits slightly higher thermal efficiency at most of the loads than blends of cotton seed oil (biodiesel). The factors like lower heating values and higher viscosity of the biodiesel may affect the mixture formation process and hence result in slow combustion hence reducing the brake thermal efficiency. The molecules of biodiesel contain some amount of oxygen, which take part in the combustion process. Test results indicate that when the mass percent of fuel oxygen exceeds beyond a certain limit, the oxygen losses its positive influence on the fuel energy conversion efficiency in this particular engine. So the brake thermal efficiency of diesel is more than that of biodiesel blends



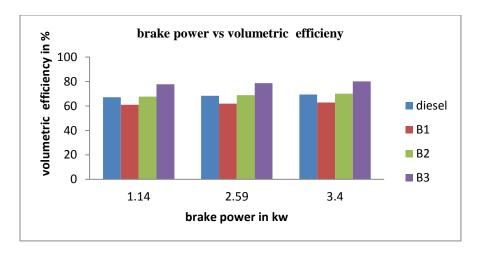
## 5.4 Brake power on X-axis and Mechanical Efficiency on Y-axis

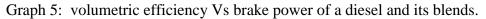
Graph 4: mechanical efficiency Vs brake power of a diesel and its blends.

Graph 4 shows the variation in Mechanical efficiency with the change in brake power. For all blends and diesel tested, Mechanical efficiency increases with increase in brake power, Mechanical efficiency decreasing with increasing blend concentration.

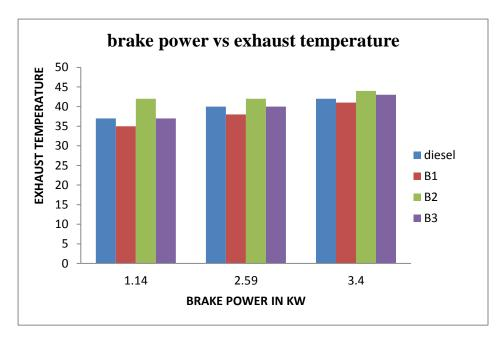
## 5.5. Brake power on X-axis and Volumetric Efficiency on Y-axis







Graph. 5. Illustrates the variation in volumetric efficiency with the change in brake power. For all blends and diesel tested, volumetric efficiency increases with increase in brake power, volumetric efficiency increases with increasing blend concentration.



## 5.6. Brake power on X-axis and Exhaust Temperature on Y-axis

Graph 6: exhaust temperature Vs brake power of a diesel blends.

Graph6: shows the variation in exhaust gas temperature (EGT) with the change in brake power. The biodiesel contains some amount of oxygen molecules in the ester form. It is also taking part in the combustion process. When biodiesel concentration is increased, the exhaust gas temperature increases by a small value. The exhaust gas temperature increases with increase in brake power. The reason of EGT being more in the case of biodiesel blends is the presence of more oxygen atoms in the biodiesel. So, the exhaust gas temperature increases and it increases with increase in brake power. As the load on the engine increases, more fuel is burnt. So exhaust gas temperature increases continuously with rise in brake power.

#### 6.0 OBSERVATIONS

**6.1 Exhaust temperature:** Exhaust gas temperature increases with increase in load for diesel as well for all combination of blends. As the load increase fuel air ratio increases and hence the operating temperature increases which results in higher exhaust gas temperature. For biodiesel operations the exhaust gas temperature is increased at blend 2 compare to the diesel, blend 1 and blend 3. In biodiesel operation the combustion is delayed due to higher fire point. As the combustion is delayed, injected biodiesel fuel particles may not get enough time to burn completely during before top dead center, hence some fuel mixtures tends to burn during the early part of expansion, consequently after burning occurs and hence increase in the exhaust temperature.

**6.2 Specific fuel consumption and Thermal efficiencies:** Cotton seed oil can be directly used in diesel engine without any modifications. As the fuel concentration increases, viscosity gradually increases thereby the mass consumption decreases with decrease in brake power output. Form the observed experimental results we can conclude that specific fuel consumption is increases with increasing the blend concentrations. And also brake thermal efficiency is slightly decreases and also volumetric efficiency increases with blend concentration.

## 7. 0 FUTURE SCOPE

1. The biodiesel fuels produced less smoke than diesel under similar engine operating conditions, probably because palm oil contains oxygen which helps the combustion in the cylinder.

2. The biodiesel and reference fuels provided similar combustion pressure patterns at low and medium engine loads, suggesting that the biodiesels had no adverse effect in terms of knocking.

3. The biodiesel fuels lowered the premixed combustion of heat release because of the lower volatility.

So most diesel engines are being is converted to pure plant oil operation, including advanced TDI versions, and as such the technology much be counted as available on a broad basis. One of the main suppliers of conversion equipment (Elsbett in Germany) also sells an engine specifically designed for PVO operation. Additionally the tractor manufacturer Deutz - Fahr markets a tractor specifically adapted for PVO operation as part of a market introduction program.

Single tank conversions have been developed, largely in Germany, which have been used throughout Europe. These conversions are designed to provide reliable operation with rapeseed oil that meets the German rapeseed oil fuel standard DIN 51605. Modifications to the engines cold start regime assist combustion on startup and during the engine warm up phase. Suitably modified indirect injection (IDI) engines have proven to be operable with 100% PPO (pure plant oil) down to temperatures of  $-10^{\circ}$ C. Direct injection (DI) engines generally have to be preheated with a block heater or diesel fired heater. The exception is the TDI (Turbocharged Direct Injection) engine for which a number of German companies offer single tank conversions. For long term durability it has been found necessary to increase the oil change frequency and to pay increased attention to engine maintenance.

## 8.0 CONCLUSIONS

The performance and emission characteristics of a single cylinder four stroke diesel engine with cotton seed oil as fuel are experimentally investigated and compared with diesel. It is observed that, the viscosity and density of the blend goes up with increased percentage of CSO. However its calorific value is low enough and it gives reduced energy per liter as the CSO percentage increases. The salient observations are,

- Cotton seed oil + diesel can be directly used in diesel engine without any engine modification.
- Specific fuel consumption increases with an increase in biodiesel concentration. SFC is increasing atB30 by 12.6% at 1 KW load compared to diesel fuel.
- Volumetric Efficiency increases with biodiesel concentration. The increase in volumetric efficiency of biodiesel blends is 13% higher than pure diesel, irrespective bio-diesel concentration.
- Mechanical Efficiency for bio-diesel blends is lower than the pure diesel.
- Brake thermal efficiency increases with increasing bio-diesel concentration.
- CO<sub>2</sub> emissions decreased with increasing blend concentration.

In general all emissions are observed to be on the lower side for all the bio-diesel blends as compared to pure diesel.

## REFERENCES

- [1] M. S. Graboski, R. L. McCormick, "Combustion of fat and vegetable oil derived fuels in diesel engines". Pergramm, Vol. 2, 1998, 125-164.
- [2] M. A. Hanna," Biodiesel production: a review". Bio resource Technol, 2004, 1-15.
- [3] M. Canakci, J. Van gerpen, "Biodiesel production from oils and fats with high free fatty acids". Trans ASME, Vol. 44, No. 6, 2001, 1429-36.
- [4] A. Keskin, A. Kadir, G. D. Metin, "Using of cotton oil soap stock bio-diesel diesel fuel blends as an alternative diesel fuel". Renewable energy Journal, Vol. 33, 2008, 553-557.

- [5] M. S. Graboski, R. L. Mccormik, "Combustion of fat and vegetable oil derived fuels in diesel engines". Prog Energy Combust Sci, Vol. 24, 1998, 125-64.
- [6] A.S Ramadhas, S. Jayaraj, C Muraleedharan, "Use of vegetable oils as IC engine fuels A review". Renewable energy, Vol.29, 2003, 727-742.
- [7] E. G. Shay, "Diesel fuel from vegetable oil; status and opportunities". Biomass bio energy, Vol. 4, No. 4, 1993, 227-242.
- [8] B.K. Barnwal, "Prospects of Biodiesel production from vegetable oils in India". Renewable and Sustainable Energy Reviews, Vol. 9, 2005, 363-378.
- [9] A. V. Tomasevic, S. S. Marinkovic, "Methanolysis of used frying oil". Fuel process technol, 2003, 81:1-6.
- [10] A. Bijalwan, "Bio-diesel revolution". Science Reporter, January 2006, 14-17
- [11] I.V Subba, General president Indian science congress association, "Presidential address. 93<sup>rd</sup> Indian science congress annual report, 2005-2006.
- [12] A. P. J. Abdul Kalam, Hon'ble president of India, "Dynamics of rural development". 93<sup>rd</sup>
   Indian science congress annual report, 2005-2006.
- [13] Srinivasrao P,Gopalakrishna KV.-Esterified oils as fuels in diesel engines 11<sup>th</sup> National conference on IC Engines ,IIT Madras , Indis,1983
- [14] Tomasevic A.V ,Marinkovic SS –Methnolysis of used frying oil .Fuel process technology 2003:81:1-6
- [15] Jon H. Van Gerpen, Charles L. Peterson, Carroll E. Goering, Biodiesel: An Alternative Fuel for Compression Ignition Engines, For presentation at the 2007 Agricultural Equipment Technology Conference Louisville, Kentucky, USA 11-14February 2007.
- [16] ASTM. 2002. D 6751 Standard specification for biodiesel fuel (B100) blend stock for distillat fuels. West Conshohocken, Penn: ASTM International..
- [17] A.S Ramadhas, S.Javaraj C. Muraleedharan-use of vegetable oil as IC engine fuels A review Renewable energy, Vol 29,203,727-742
- [18] Canakci and Vam (2003)-A pilot plant to produce Biodiesel form high free fatty acid feed stock American society of agriculture engineers,46(4),PP:945-954



- [19] Rupinder Sing, Biodiesel Production from Jatropha (Source- Kurukshetra, volume-55, No-4, February- Prof. (Dr.) R. K. Khotoliya, Dr. Harminder Kaur & 2007).
- [20] Knothe, G. 2005b. Cetane numbers—the history of vegetable oil-based diesel fuels. Chapter 2 in G. Knothe, J. Van Gerpen, and J. Krahl, eds. *The Biodiesel Handbook* Champaign,III, American oil chemists society press.
- [21] Dizge N, Aydine C,Imer DY, Bayramoglu M, Tanriseven A, Keskinler B. Biodiesel production from sunflower, soybean and waste cooking oils by transesterification using lipase immobilized onto a novel microporus polymer.bioresour technol 2009;100:1983-91
- [22] NBB. Biodiesel production and quality. Fuel fact sheets. Usa: National Biodiesel board:2007
- [23] Bondioli p,Gasparoli A,Lanzani A, Fedeli E, veronese S, Sala M. storage stability of biodieseal. J Am oil chem soc 1995; 72:699-702.
- [24] Bhattacharya S and Reddy CS (1994) Vegetable oils as fuels for internal combustion engines: a review, Instt.57, 157-166.
- [25] Srivastava A and Prasad R (2000) Triglycerides -based diesel fuels, Renewable & Sustainable Energy Rev.4,111-133.