

Quantitative Structure Activity Relationships Studies on Benzimidazole Derivatives as antibacterial agents against Escherichia coli

Shailja Sachan¹, Aradhana Mishra², Santosh Tiwari³, Santosh Kumar Tiwari⁴, Vikash Pandey³

¹Department of Chemistry, Govt. M.S.G.College, Rewa (M.P.) INDIA PIN: 486003 ²Department of Chemistry, A.P.S.University, Rewa (M.P.) INDIA PIN: 486003 ³Department of Chemistry, Govt. G.D.C. College, Rewa (M.P.) INDIA PIN: 486001 ⁴Department of Chemistry, Govt. S.K.P.G. College, Rewa (M.P.) INDIA PIN: 486331

Corresponding Author: Dr. Aradhana Mishra E-Mail Id: mishraaradhana85@gmail.com

ABSTRACT: In a continuing effort to develop novel Benzimidazole endowed with better pharmacological profiles. A series of Benzimidazole derivatives were designed on the basis of previously developed QSARs. These drugs offer novel mechanisms of action and expanded spectrums of activity over traditional treatment option. However, with these new agents comes the need for increased awareness of the potential interactions and toxicities associated with these drugs. The best models for different antibacterial agents against *Escherichia coli* were first validated by leave-one-out cross validation procedure. It was revealed that topological, physicochemical and indicator parameters were found to have overall significant correlationship with antibacterial activity against *Escherichia coli* and these studies provide an insight to design new molecules.

Key Words: QSAR, Hansch Approach, Antibacterial Activity

1 INTRODUCTION

Medicinal chemists today are facing a serious challenge because of the increased cost and enormous amount of time taken to discover a new drug, and also because of rigorous competition amongst different pharmaceutical companies. Thereby, importance of Quantitative Relationships Structure Activity (QSAR) and molecular modeling is increasing nowadays. Target specific drug discovery is the need of the hour. Techniques evolved in the post genomic era have given us an opportunity to accelerate discovery process by looking at many cellular processes simultaneously. Advances

in computational power, algorithms and modern database mining techniques are accelerating the discovery in science even more.

Drug development is the process not only of finding and producing therapeutically useful pharmaceuticals and of turning them into high-quality formulations of usable, effective and safe medicines, but also of delivering valuable, reliable and trustworthy information about appropriate doses and dosing intervals and about likely effects and side-effects of these treatments.

ISSN: 2455-7676



The conception that there exists a close relationship between bulk properties and their molecular structure is quit rooted in chemistry. The basic tenet of chemistry to identify these assumed relationships between molecular structure and physiochemical properties and then to quantify them. OSAR approach including multivariate data analysis combination with statistical design, has been extensively employed. Quantitative structure activity relationship (QSAR) studies are useful tools in the rational search for bioactive molecules. The main success of the QSAR method is the possibility to estimate characteristics of new chemical compounds without the need to synthesize test them. The and prediction of physicochemical properties in the chemical, pharmaceutical and environmental spheres is widely used. OSAR studies have predictive ability which deeper provide insight into mechanism of drug receptor interactions.¹⁻² In recent years, the number of life-threatening infections caused by multidrug-resistant Grampositive and Gram-negative bacteria has reached an alarming level in many countries around the world. The contribution of simple organic acids in prevention of bacterial infections³ directed us to search for new antibacterial compounds.

Benzimidazole its and derivatives are history of long family chemical used as antimicrobial agents against the wide spectrum of microorganism with its synthetic utility and broad range of pharmacological effects. Several thousands of benzimidazole analogs have been synthesized and screened for pharmacological activity. They are of wide interest because of their diverse biological activity and clinical applications. The benzimidazole nucleus important heterocyclic ring, and interest in the chemistry with their different activities as they can act as bacteriostats or bactericides, as well as fungicides⁴⁻⁸, and they are present antiparasitic, numerous. antitumoral and antiviral drugs⁹⁻¹⁰. Also, of them exhibit some appreciable antiprotozoal activity¹¹. also used They are microsporodial and cryptosporodial infections, which can cause lethal diarrhea in patients treated with immunosuppressive drugs, or infected with HIV 12-14.

In View of the above and in continuation of our studies on the inhibitory activities of benzimidazole derivatives, as well as on correlation of molecular properties with the activity. 15-19 The objective of this investigation was to study usefulness of QSAR in the prediction of antibacterial activity/ properties of benzimidazole molecules against Gram negative bacteria Escherichia based on their structure represents one of the fundamental basis of theoretical chemistry. Multiple linear regression (MLR) models have been developed as a mathematical equation which can relate chemical structure to inhibitory activity. 20-26 The structures of the benzimidazoles tested in this study are presesented in Table 1.





Table: 1- The Structure of the Compounds Studied

$$R_3$$
 R_4
 R_2
 R_1

C.No.	\mathbf{R}_1	\mathbb{R}_2	\mathbb{R}_3	\mathbf{R}_4	
1	CH ₃	Н	CH ₃	CH ₃	
2	Cl	Н	CH ₃	CH ₃	
3	F	Н	CH ₃	CH ₃	
4	OCH ₃	Н	CH ₃	CH ₃	
5	CH ₃	NH ₂	Н	Н	
6	Cl	NH ₂	Н	Н	
7	F	NH ₂	Н	Н	
8	OCH ₃	NH ₂	Н	Н	
9	CH ₃	NH ₂	CH ₃	CH ₃	
10	Cl	NH ₂	CH ₃	CH ₃	
11	F	NH ₂	CH ₃	CH ₃	
12	12 OCH ₃		CH ₃	CH ₃	
13	Ampicillin				
14	Gentamicin				

2 Material and Methods

The selected descriptors was calculated from the data of

benzimidazole derivatives and the regression analysis were carried out using NCSS (version 2007) to derive the QSAR equations. Biologically highest activity molecule 09 taken as a template molecules. A common substructure based alignment similarity score of molecules is in their surface terms of and properties electrostatic and hydrophobic effects on and near the surface of a molecule.

All the 1-benzylbenzimidazole derivatives were evaluated for their in vitro growth inhibitory activity against Gram negative bacteria and given in the form of Minimum Inhibitory Concentration (MIC) and their negative logarithms (log 1/c_{MIC}) were directly taken from the work of Sanja O. Podunavac et. al. 13 used for further QSAR analysis.

In present study, Table-1 represents the structure of different benzimidazoles derivatives while **Table-2** shows the inhibitory activity in the form of MIC and calculated topological descriptors such winear indicx (W), connectivity and first order is index of zero considered χ^0 χ_{v}^{1} Table-3 and represents the correlation matrix between descriptors, Table-4 shows validation statistical crossparameters for all developed QSAR models and regression analysis with the help of statistical parameters are given in Table-5 while in Table-6 shows Predicted. the Observed antibacterial activity with residuals and Figure-1 is the graph plotted between predicted and observed antibacterial activity of

benzimidazoles derivatives while **Figure-2** show graph plotted between the residual and observed

activity and **Figure-3** is the graph plotted between VIF and K.

ISSN: 2455-7676

Table-2: Inhibitory Activity and Calculated Topological Descriptors of Benzimidazoles Derivatives

Compound No.	MIC	W	χο	$\chi^1_{\rm v}$	
1	6.25	714	13.405	6.609	
2	6.25	798	14.276	6.896	
3	6.25	798	14.276	6.518	
4	12.5	926	14.983	6.941	
5	12.5	1365	17.646	8.455	
6	12.5	3234	24.499	11.775	
7	25	5974	29.361	15.024	
8	50	714	13.405	6.676	
9	6.25	714	13.405	6.298	
10	6.25	834	14.113	6.722	
11	12.5	599	12.535	6.002	
12	12.5	599	12.535	6.069	
13	12.5	706	13.242	6.122	
14	0.78	706	13.242	6.114	

3 RESULTS AND DISCUSSION

A set of 14 benzimidazoles consisting of 12 compounds was used for multilinear regression model generation using QSAR Hansch approach on benzimidazole derivatives. The correlation matrix studies performed between biological activity and alignment similarity score are presented in Table 3. The

correlation between activity and similarity as indicated by values near to 1. The simple linear regression method performs a standard linear regression calculation for QSAR analysis²². This method is good for exploring simple relationships between structure and activity.

Table-3: Correlation Matrix between the Different Topological Descriptors





	MIC	W	χ ⁰	χ_v^1
MIC	1.0000			
W	0.2541	1.0000		
χ^0	0.2167	0.9771	1.0000	
χ_{v}^{1}	0.2599	0.9862	0.9962	1.0000

Using these above data Table-3, a correlation matrix was calculated to find the correlation as well as the collinearity between the descriptors. It is important for further analysis to develop a correlation matrix for the descriptors utilized and their the correlations with biological activities. A high interrelationship was observed between χ^0 and χ^1 (r = 0.99) well as the low interrelationship was observed between MIC and χ^0 (r=0.21).

A perusual of **Table-3**, shows that all chosen descriptors are not well correlated with the antibacterial activity; meaning that in mono parametric regressions those properties are not appropriate to obtain statistically significant results. After performing regression analysis, adopted maximum-R² have method, followed by stepwise regression analysis and the developed OSAR/OSPR models are given below

The developed QSAR model Eq-1 demonstrate the importance of valence connectivity index which is proportional directly to the antibacterial activity. The developed QSAR model Eq-1 is not statistically significant due to their correlation coefficient between the descriptor and antibacterial activity (r adjusted 0.26) minimum

regression coefficient and fisher value ²³⁻²⁶ to overcome it we added a descriptor to develop biparameteric QSAR model Eq-2 which is given below.

MIC = 22.7011-13.5819 (
$$\pm$$
7.0174) χ 0 + 26.9698(\pm 13.3656) χ ¹₁

$$n = 14 R^2 = 0.3044 R^2A = 0.1780$$

F-Ratio = 2.4072

QSAR model Eq-2 demonstrated the importance of zero order connectivity index and first order valence connectivity index with to antibacterial activity. respect According to QSAR model Eq-2 Zero order connectivity index is inversely proportional while first order connectivity index is directly proportional to the antibacterial activity it means that as the value of zero order connectivity decreases and valence connectivity order increases the antibacterial activity statistically increases but correlation coefficient between the descriptor is highly correlated which is about (r = 0.98) and the correlation between the descriptors and the antibacterial activity is very low (r =0.55) indicate that the developed statistically model have not significant. The rule of thumb not allowed us for further addition of descriptors on a close look there is five serious outlier which generally lowers the statistics of developed





model on removing it the developed QSAR model Eq-3 is given below.

After Deletion of Outlier Compound No.04, 08, 09, 10 and 11

MIC = $-4.04571-2.69874(\pm 1.9276) \chi^0 + 7.18508(\pm 3.6355) \chi^1_{\text{P}}$

$$n = 09 R^2 = 0.9121 R^2A = 0.8828$$

F-Ratio = 31.1213

The QSAR Model Eq-3 is highly statistically significant model. This model demonstrated the

importance of zero order connectivity first order index and valence connectivity index in which first one is inversely proportional while later one is directly proportional with the antibacterial activity. The cross validated correlation coefficient is pretty close to the correlation coefficient, that suggests a good predictive ability of the best linear model. It can be easily observed that our linear regression equation is better in terms of stability and predictive ability with a lower difference $R^2 - R^2_{cv}$.

Table-4.4.4 Cross Validation Statistical parameters

Model	n	PRESS	SSY	PRESS/SSY	R ² cv	$\mathbf{R^2}_{adj}$	Spress
1	14	2203.175	127.815	17.23	0.0000	0.0000	12.544
2	14	2677.075	575.892	04.64	0.0000	0.1780	13.828
3	09	83.7865	351.845	00.23	0.7828	0.8828	03.051

The high R²_{cv} value is indicative of its reliability in predicting the inhibitory activity. But, the only way to estimate the true predictive power of a model is to test their ability to predict accurately the biological activities of compounds. In order to

verify the predictive power of the developed model, predicted MIC value of benzimidazoles investigated were calculated by using QSAR model Eq-3 and compared with the experimental values. The regression statistical analysis is given below.

Table-5: Regression Statistical Analysis Benzimidazoles derivatives

Model	Para.	Ai(15)	Intercept	Se	\mathbb{R}^2	Q =	F-
No.	Used					r/Se	Ratio
1	χ_v^1	$A_1=1.1986(\pm 1.2853)$	3.9081	12.1237	0.0676	0.021	0.870
2	χ^0	A_1 =-13.5819(±7.0174)	22.7012	10.9367	0.3044	0.050	2.407
	χ_v^1	A ₂ =26.9699(±13.3656)					
3	χ^0	A_1 =-2.6987(±1.9276)	-4.0457	2.3775	0.9121	0.401	31.121
	χ_v^1	$A_2=7.1851(\pm 3.6355)$					

Based on the magnitude of residue, a close agreement between the observed and calculated inhibitory activity is found. Further, the plot of predicted MIC values

against observed MIC values also proves the superiority of the model expressed by Eq-3 The results of antibacterial studies of benzimidazole



are summarized in given below **Table-6**.

In order to investigate the existence of a systemic error in developing the QSAR models, the residuals of the predicted activity were plotted against the observed activity value (Figure-2). The propagation of the residuals on the both sides of the zero axis indicates that no systemic error in the development of regression models exists.

The trend may be explained by the existence of a variance inflation factor (VIF). The VIF value was calculated for 1/1-r², where r² is squared multiple correlation coefficient of one parameter effect on the remaining parameter. VIF values greater than 5 indicate the presence unacceptably large multicolinearity between the parameters in the correlation. The VIF value of Eq.3 is closer to 5 and may be responsible for the marginal increase in its r value.

Table-6: Antibacterial Screening Summary

Com.	Actual	Predicted	Residual
1	6.25	7.264	-1.014
2	6.25	6.975	-0.725
3	6.25	4.259	1.991
4	12.5	9.082	3.418
5	12.5	14.442	-1.942
6	25	24.665	0.335
7	6.25	5.029	1.221
8	6.25	6.165	0.085
9	0.78	4.147	-3.367

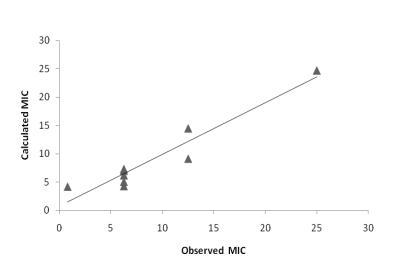


Figure-1: Plots of Predicted V/S experimentally observed inhibitory activity of benzimidazole against *Escherichia coli*

ISSN: 2455-7676

Journal of Biological Science

.

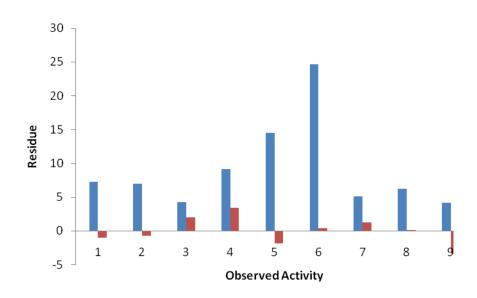


Figure-2: Plots of residual value against the experimentally observed activity benzimidazole against *Escherichia coli*

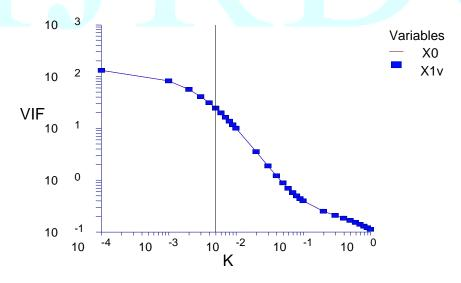


Figure-3: Plot between VIF and K

4 CONCLUSION

From the results and discussion made above, we conclude VOL 2 ISSUE 12 December 2015 Paper 6

that the benzimidazole derivatives were more active against *Escherichia*



coli . The results of the QSAR study give rise to QSAR models with good predictive ability for antibacterial activity of benzimidazole derivatives. Linear regression for the total data set of 14 compounds in the present study with antibacterial activity

demonstrated that the zero order connectivity index and first order valence connectivity index appears to be the governing factors for the antibacterial potency of synthesized benzimidazole derivatives.

REFERENCE

- 1. Hanch, C., Leo, A., Hoekman, D.H., Exploring QSAR, Fundamentals and application in chemistry and biology., *American Chemical Society.*, Washington, DC, USA, (1995).
- 2. Hanch, C., Leo, A., Hoekman, D.H., Exploring QSAR, Hydrophobic, Electronic and Steric Constants., *American Chemical Society.*, Washington, DC, USA, (1995).
- 3. Goker, H., Alp, H., Synthesis and potent antimicrobial activity of some novel carboxamidines., *Molecules.*, 10 (2000) 1377-1386.
- 4. Melagraki, G., Afantitis., QSAR study on para substituted aromatic sulfonamides as carbonic anhydrase II inhibitors using topological information indices., *Bioorg. Med. Chem.*, 14 (2006) 1108-1114.
- 5. Delgado, D. N., In Wilson and Gisvold's Textbook of Medicinal and Pharmaceutical chemistry, 10th ed.; Lippincott-Ravon: New York, (1998) 173.
- 6. Boiani, M., Imidazole and benzimidazole derivatives as chemotherapeutic agents., J. *Med. Chem.*, 5 (2005) 409-424.
- 7. Campbell, W.C., Benzimidazole: Veterinary uses.

- Parasitol. Today., 6 (1990) 130-133.
- 8. Ayhan-Kilcigil., G., Altanlar, N., Synthesis and antifungal properties of some benzimidazole derivatives., *Turk. J. Chem.*, 30 (2006) 223-228.
- 9. Kus, C., Synthesis and antioxidant properties of some novel benzimidazole derivatives on lipid peroxidation in the rat liver., *Arch. Pharm. Res.*, 27(**2004**) 156-163.
- 10. Zulu, I., Veitch, A., Albendazole chemotherapy for AIDS related diarrhea in zambia clinical, parasitological and mucosal response., *Alim. Pharmacol. Ther.*, 16 (2002) 595-601.
- 11. Kazimierczuk, Z, Upcroft, J.A., Synthesis, antiprotozoal and antibacterial activity of nitro and halogeno substituted benzimidazole derivative., *Acta Biochim. Polon.*, 49-1 (2002) 185-195.
- 12. Didier, E.S., Stovall, M.E., Green, L.C., Brindley, P.J., Sestak, K., Didier, P.J., Epidemiology of microsporidiosis sources and modes of transmission., Vet.



- Parasitol., 126 (**2004**) 145-166.
- 13. Podunavac, S.O., Quantitative Structure activity relationships to predict antibacterial effect of some benzimidazole derivatives., *APTEFF*., 39 (2008) 181-191.
- 14. Podunavac-Kuzmanovic, S.O., Cvetkovic, D.D., Biological activity of zinc (II) and nickel (II) complexes with some 2-aminobenzimidazole derivatives in microorganisms of environmental relevance synthesis., *Centr. Eur. J. Occupat. Environ. Med.*, 10(2006)55-60.
- 15. Perisic,-Janjie, N.U., Podunavac-Kuzmanovic, S.O., Balaz, J.S., Vlaovic, D., Chromatographic behaviour and lipophilicity of some benzimidazole derivatives ., *J. Planar. Chromatogr.*, 13(2000)123-129.
- 16. Podunavac-Kuzmanovic, S.O., Leovac, V.M., Perisic,-Janjie, N.U., Rogan, J., Balaz, J., Complexes cobalt (II), Zinc (II), Copper (II) with some newly synthesized benzimidazole derivatives and their antibacterial activity., *J. Serb. Chem. Soc.*, 64(1999)381-388.
- 17. Podunavac-Kuzmanovic, S.O., Markov, S.L., Antimicrobial activity of Copper (II)complexes with some benzimidazole derivatives against microorganism widely distributed in the environment ., Centr. Eur. J. Occupat. Environ. Med., 12(2006)61-66.

- 18. Podunavac-Kuzmanovic, S.O., Cvetkovic, D.D., Antibacterial evalution of some benzimidazole derivatives and their zinc (II) complexes., J. Serb. Chem. Soc., 75(2007)459-466.
- 19. Podunavac-Kuzmanovic, S.O., Markov, S.L., Barna, D.J., Relationship between the lipophilicity and antifungal activity of some benzimidazole derivative., *J. Theor. Comp. Chem.*, 6(2007)687-698.
- 20. Podunavac-Kuzmanovic, S.O., Cvetkovic, D.D., Anion effect on antimicrobial activity of metal complexes with benzimidazole derivative., *CICEQ.*, 13(2007)68-71.
- 21. Perisic,-Janjie, N.U., Podunavac-Kuzmanovic, S.O., RPTLC study of QSRR and QSAR for some benzimidazole derivatives., *J. Planar. Chromatography.*, 21(2008)135-141.
- 22. Topliss, J.G., Edwards, R.P., Chance factors in studies of quantitative structure activity relationships., *J. Med. Chem.*, 22 (**1979**)1238-1244.
- 23. Snedecor, G.W., Cochran, Statistical Methods ., Oxford and IBH., New Delhi., India., (1967) 381.
- 24. Chaltterjee, S., Hadi, A.S., Price, B., Regression Analysis by examples., wiley VCH., New York., USA., 2000.
- 25. Diudea, M.V., QSPR/QSAR studies for molecular descriptors., Nova Science ., Huntington , New York., USA., 2000.





26. Golbraikh, A., Tropsha, J., Beware of q2., *J. Mol. Graph. Mod.*, 20(**2002**)269-276.

