TECHNICAL AND ECONOMIC ANALYSIS OF A PLANT SCALE GREEN HOUSE DRYER FOR RED ONION BULB

Ana Nurhasanah^{1*}, Suparlan^{1*}, Suherman S², Saleh Mokhtar³

 ¹Center for Agricultural Engineering Research and Development Serpong TromolPos 2, Serpong, Tangerang, Banten, 15310, Indonesia Tel.:+622170936787, E-mail: ana_nur2001@yahoo.com
²Department of Chemical Engineering, University of Diponegoro Jl. Prof. Sudarto, Tembalang, 50275 Semarang, Indonesia Tel.:+62 247460058, E-mail: suherman@undip.ac.id
³Institute for Agricultural Technology, Central Kalimantan Jl. G. Obos Km. 5 KotakPos 122 Palangkaraya 73111 - Kalimantan Tengah Tel.:+62 536320662, E-mail: saleh_mokhtar@litbang,pertanian.go.id

Abtract: A green house dryer for red onion bulb with capacity 1000 kg/batch was designed and tested. Dry wood was used as primary energy source of furnace for heating drying air, in which the drying room is also heated by solar energy. The ambient temperature and humidity of air are 28.9 ^oC and 70.4%, respectively. The velocity and temperature of drying air are 5.1 m/s and 54.2^oC, respectively. The result show 1000 kg of red onion bulb with initial moisture content (wb) 0.87 for leaf and 0.86 for bulb can be dried become 0.14 and 0.82 in 35 hours. The temperature profile and moisture content of bulb in dryer room are almost homogeneous. After 1 month storage, yield and bulb damage are 77.2% and 1.68%, respectively, is higher comparing by solar dryer in which yield is 72%. Economic analysis as B/C ratio give 4.6.

Keywords: red onion bulb, green house, tray dryer, solar

INTRODUCTION

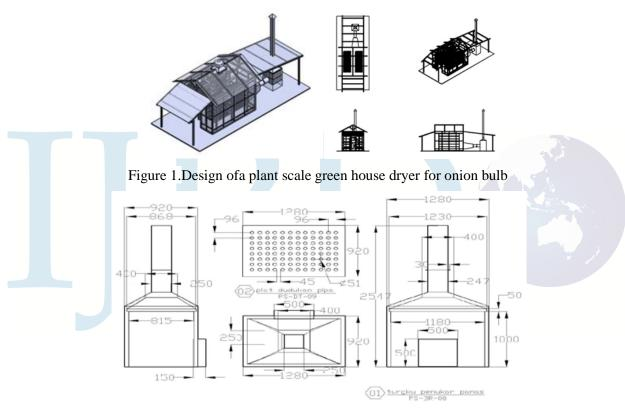
In Indonesia, the onion is one of the horticultural crops are cultivated people, especially in Brebes, Central Java Province. Average production of onion in Java ranged from 7.42 to 9.94 tonnes / hectare (MoA, 2004). The increase in production has not fully benefit farmers. Onion is one of perishable agricultural commodities. Postharvest damage that often occurs in onions is the growth of shoots, softening the tubers, root growth and decay and the emergence of a dark-colored mass due to fungus. This damage resulted in decreasing the shelf life and quality of onion. To resolve this issue needed proper postharvest handling. The critical point of failure in post-harvest handling, especially when the onion harvest occurs in the rainy season, is in the drying stage of withering and drying of leaves or tubers. The failure of the process of withering the leaves can cause spoilage bacteria infection, whereas the failure of drying the bulbs can cause low shelf life, rapid tuber rot, sprout and root out. Yield losses due to this damage could reach 20-40% (BB Pascapanen MOA).

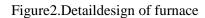
Usually the farmers conduct drying of onion bulb by sun drying in which takes between 7-9 days. This drying technique is highly depending on weather conditions. In sunny weather, the drying procescould take place, neverthelessin cloudy or even rainy weather dryingcompletely unable toaccomplish, as a resultshallotintoafastdecay. To solve this problem, in 2007 Indonesian InstutionPostharvest Technology introduces drying-storage system (instore Drying), which in this system space conditions can be set according to the optimum conditions for drying-storage onions. In this study, the drying-storage buildings (instore Drying) with a capacity of 5-10 tons was developed. The dimension of building is 6m of long, 3m of wide, and 6m of high. The roof of the building is made by transparent fiber glass equipped with air aeration (ball window) fiber glass wall of the building. The drying rack-storage in the form of a hanging rack is made of bamboo stalks. The instore drying drying can dry bulb onion within 3 days, in which is faster than the sun drying in 9 days. In addition, instoredrying also do not cause significant damage is only between 0.24 - 0.72% is much lower when compared tosun dryingwherethe level of damage could reach1.68%. The technology instore drying was implemented in 2008 in Brebes, Central Java.

Therefore, this paper will show the technical and economical analysis of A Plant Scale of Green House Dryer for onion bulb. The dryer is developed from instore drying models. The implementation of dryer is conducted in in Palangkaraya, Province of Central Kalimantan, in 2014.

METHODOLOGY

The research was carried out by Center for Agricultural Technology (BPTP) Central Kalimantan in MarchtoDecember, 2014. Fig 1 and Fig 2 shows design of dryer. A green house dryer was built by Polycarbonate, galvanishpipe 2-inch steel plate, angle steel 40x40, iron box 40x40, plate Eser 3mm, aluminum wire mesh, fan with 50 cm of diameter, fireproof bricks and others. The fuel for operating dryer is diesel oil and firewood. Testing equipment isthermohygrometer, moisture tester, anemometer, pyranometer, digital scales, a thermocouple, a data recorder, rough scales, stop watch, measuring cups and others.





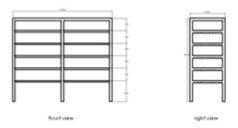


Figure 3.Design tray of dryer

RESULTSANDDISCUSSION

The Dimension and Component of Dryer

The farmers conduct sun drying after harvest by binding onions grove of about 1 kg per clump. The sun drying could be conducted in approximately three days when the weather is nice. If the weather is cloudy, then approximately four (4) days for drying process. For using as onion seeds, the onions are hung on the rack for a month or two months. For using as consumption, the onions can be directly sold after drying in about a week. Prices of onion in the farmer's consumption of around Rp. 18,000-19,000, while for the seeds around Rp. 21,000-22,000, per kilogram. The sales process is made directly by middlemen who come to onion farmers. When the rainy season, onion becomes rotten, and this is an obstacle for farmers due to the price of onion will be decreases dramatically, and thenthe level of losses is quite high. To deal with the problem of drying in the rainy season, the onion dryer with a capacity of approximately 500-1000 kg have to be build.

A greenhouse onion dryer with heat sources derived from biomass stove with firewood was developed. The dried material is storagedon the rack. The rack is performed from a pile of bamboo, in which the final water content in onion bulb will achieve in good condition. Onion shallot, red onion leaves and stems is more evenly. The dryer has five maincomponents, namely:

1. Dryer Room

The walls and roof of dryer room is made with transparent Polycarbonate plastic material so that the sun's heat can enter and heat the house dryer. Dryer room is designed in accordance with the size of the rack used added space to facilitate inflow of material to be dried. Dimensions of dryeris 3 x 4 meters made of polycarbonate with wood frame beams 40 mm. Dryer roof is made formpolycarbonate plastic for more robust and easier to set up. Table 1 shows the dimension of dryer.



Figure4.Buildinga greenhousedryer

Description	DimensionEngineering(mm)		
	Length	Width	Height
Overallunit	10380	3300	3900
Buildingdryer	10380	3300	3800
FurnaceUnit(Heater)	4830	1150	3800
DryerRackUnit(tray)	4400	95	2580

Table 1. Dimensions Dryers onion-type greenhouse

2. Tray

Designed shelves stacked with distance between shelves 40 cm to facilitate the insert and expend of onion. The racks are arranged vertically in one section because of the length of onion leaves about 40 cm and 6. Rack consists of two parts of the right and left of the direction of spending blower. Each section comprising a rack 6 rows of shelves. Frame made of wood and bamboo balk that are not gathering for the circulation of hot air. Shelves are made with a size of 4×1 m with a capacity of 90 kg / shelf. The dryer is designed with a total of 12 rack shelf for dryer capacity of approximately 1,000 kg.



Figure 5. Structuring trayof dryer

3. FurnacesandHeatExchanger

Furnace used wood as biomass fuel. The heat generated from the combustion and transfer to air drying by heat exchanger. By using a heat exchanger, the air entering the drying chamber is not mixed with the combustion fumes; due to dust combustion products could eventually alter the taste of dried onion. Heat exchanger is built by 48 pieces of galvanized pipe with a thickness of 2 mm by 2-inch length of 1 meter. A smoke exhaust stack is made of steel plate thickness of 2 mm diameter 6 inches with a height of 4 m.



Figure6.Furnace and heat exchanger

4. Blower

Blower is used to circulate drying air. Hot air that has passed through the heat exchanger is blown into the drying room. After contact with bulb onion, the drying air straight out through the vortex that is placed at the top of the drying room. The axial blowertype is used with diameter of 24 inches (50 cm). This blower can blow the air with a turbulent flow so that the entire space can be exposed to the drying air.

5. Turbin

Turbines with 400 mm diameter will intake drying air and mounted on the roof of the drying room. This turbine serves to assist the circulation of hot air that carries water vapor out of the drying room. Hot air



that comes out of the blower will pass through a pile of wet red onion and bring the watervaporoutthrough the turbines.

Performance Testing of Dryer

Table 2 shows the data of ambient temperature and air humidity. Table 3 shows performancedata and operating conditions of dryer.

Table2.Dataof	ambient	temperature	and ai	r humidity

Ambient air temperature		
• average	:	32.8 ^o C
• maximum	:	37.7 ^o C
• minimum	:	28.9 ^o C
Ambient air humidity average	:	70.4 %

Table3.Data performanceand operating conditions of dryer

Drying capacity (kg/batch)	: 1000	
Velocity of drying air (m/s)	: 3.1-8.1	
Drying air temperature average (^{0}C)	: 58.1	
Solid temperature average (^{0}C)	: 54.2	
Room temperature average (^{0}C)	: 32.8	
Motor fuel flow rate (lt/h)	: 1.0	
Indoor air humidity average (lt/h)	: 70.4	
Fire wood flow rate (kg/h)	: 20.0	
Solar flow rate (lt/h)	: 1.0	
Drying thermal efficiency (%)	: 16.23	
Drying efficiency (%)	: 49.24	

The type of onion is Brebes variety. The harvested condition is 84.5 % for moisture content and 1.8 cm for bulb diameter. The comparison of average weight between bulb onion with leaves and stems of approximately 75% and25%. The binding process is done for withering number of products of 500 kg. Products that have been tied up then placed on the shelves of the dryer, in which there is a space between these products. The drying process is performed, with the controlled air temperature and air velocity. The temperature and velocity distribution of drying air are measured at some point drying rack. Other parameters are also measured namely onion bulbs temperature, exhaust air temperature, and exhaust gases exit the furnace chimney. Based on the literature review and the initial purpose of this study, that the initial drying process (= withering) are performed for around 16 hours at a temperature of 46 °C.

From themeasurementresultsshow;

1. Distribution of drying airvelocity

Drying air velocity distribution is uneven. Most of the drying air flowing is in the middle, which is the hall where path to put the product to the shelves dryer. In the middle section near the front of the fan, the air speed reaches 14.8 km/h. On the shelf above the left and right, the air velocity is 0.1 km/h. However, the dryingaircanreachuptothemiddleorthebackofthehallwitha velocity of 3.3 km/h.

2. Distribution of drying air temperature

The distribution of the drying air temperature is almost evenly. At the front, a good middle, right and left, nearly uniform temperature is about 44 ^oC. At the center, a good middle, right and left, nearly uniform

temperature is about 42 0 C. On the back, either center, right and left, the temperature is nearly uniform about 41 0 C.



Figure 7. Withering processusing the dryer for 17 hours

3. Measurement of drying airrelative humidity conditions

Measurementofdryingairrelativehumidityconditions is only performed on two points on the front. From observation, the drying air temperature is almost constant, and with the passage of the drying process, the drying air relative humidity conditions continue to decline. At the beginning of process,dryingairrelativehumidity is 43%, one hour later decreased to 42%, and 2 hours later to 41%. While the temperature and ambient air relativehumidity(outside the dryer) was 28.4 $^{\circ}$ C and 70%, respectively. Increasingly night air temperature and relativehumiditydecreased further, for example at 20:00 hours 27.2 $^{\circ}$ C of temperature and 73% of relativehumidity.

4. Distribution of the product drying rate

From visual observations drying rate product looks very slow and not uniform. This is occured due to the part in direct contact with the drying air is only the upper part of tray. At the end of drying, the leaf is dry, while the middle and lower leaf stalks still fresh. It can be concluded that the drying process is less successful, because the distribution of quality products that arenotuniform.

5. The exhaust gast emperature

The air temperature in the chimney flue gas is still very highbetween 95-100 0 C. This could be a potential use of the exhaust gas as a preheater for the drying air.



Figure8. The drying processcontinued afterwithering (left), and redoniondrying results (right)

TechnicalAnalysis

1.EffectofTemperatureandHumidity

The performance of dryer was evaluated at various temperatures. The result is also compared with drying onions using sunlight (Figure 9). Results showed that the drying speed is proportional to the temperature rise. This is understandable because the higher the temperature, the air capability of carrying or even evaporate the water from the material will increase. With low humidity air, the water from material will move faster into the air. This study is also in line with previous studies, in which the rise in temperature will increase the rate of evaporation of water from the material into the air (Motaa, et al, 2009; Sarsavadian, et al, 2007).

Comparison withsun driedafter the process of witheringday before.



Figure9. The process of withering redonions after harvest with sunlight

2.EffectofAirFlowRate

At this drying, air velocity varies at a speed of 0.2 and 8.1 m/s. Results showed that the higher the air velocity, the higher the drying rate (Figure 11).

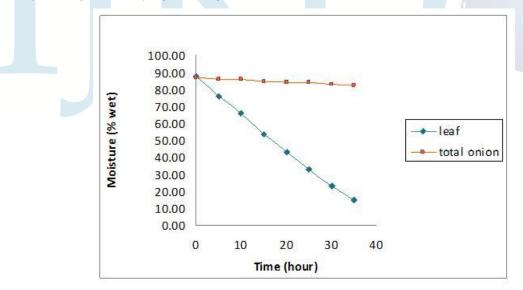


Figure 11. Profile of moisture content for leaf and onion bulb

3. Evaluation of the quality of onion

The purpose of this drying is to decrease moisture content of onion below 15%, where moisture content in onion bulb is 80-85%. The water content in the outer layer is about 15% (same as the leaves). Tuber dry outer layer will protect the bulbs inside, so that the onions remain fresh and not rotten ormushroomedwhenstored.

Evaluation was conducted on dried onion product consists of a physical test includes the final moisture content, percentage of damage and loss percentage, and the percentage of tuber rot/damaged. The physical evaluation performed during two months of storage. After a month of storage, the percentage of yield is 77.2%. The percentage of onion bulbs damage because since the beginning of unsorted around 1.68%. These result is still entered in the Quality category I for Indonesia National Standard (SNI) of red onion. Compared to drying use sunlight, the onion yield is 72%.

EconomicAnalysis

Economic analysis showed that operational costs of drying onion use green house dryer is Rp. 10 368,-/kg whereas using sunlight Rp. 9.200, -/kg. The dryer is operated when the season is cloud. The comparison shows the little difference rupiah per kg between green house dryer and sun drying. The advantage gained by using a dryer is work of farmers is becoming more effective because it does not require a land area, more hygienic, less labor, and more practical in storage. The biggest advantage is harvest during the rainy season. In this time, there is no sunlight so that the quality of the onion can be maintained, and prices remain high. From economic calculation, the B/C ratio is 4.6. It means the dryer will get back after five years.

CONCLUSIONSANDSUGGESTIONS

Conclusion

The performance of a green housedryer hybrid solar-biomass has been tested and work well for drying red onion bulb in 34hourswithdrying air temperaturesaverage41-50°C.

Suggestion

This dryer must be pursued more perfect functioning through modification blower drive system components. The addition of 6.5 HP diesel engine can be used drying onion continuously. The farmers income canincrease.

Drying machine are assessed fairly good prospects for development in Central Kalimantan. The farmers is enthusiastic to try to use the dryer. There is already a replica of dryer by other farmers.

REFERENCES

- Chavan, B.R., Yakupitiyage, A. and Kumar, S., Mathematical Modeling of Drying Characteristics of Indian Mackerel (Rastrilligerkangurta) in Solar-Biomass Hybrid Cabinet Dryer. Drying Technology, 2008. 26(12): p. 1552 -1562.
- Chen, H.-H., Huang, Tzou-Chi, Tsai, Chien-Hsiung and Mujumdar, Arun S., Development and Performance Analysis of a New Solar Energy-Assisted Photocatalytic Dryer.Drying Technology, 2009. 26(4): p. 503-507.
- Downes K, Gemma A. Chope, Leon A. Terry, 2009, Effect of curing at different temperatures on biochemical composition of onion (Allium cepa L.) skin from three freshly cured and cold stored UK-grown onion cultivars, Postharvest Biology and Technology 54, 80–86
- Downes K, Gemma A. Chope, Leon A. Terry, 2010, Postharvest application of ethylene and 1methylcyclopropene either before or after curing affects onion (Allium cepa L.) bulb quality during long term cold storage, Postharvest Biology and Technology 55, 36–44
- Gregorio MRP, M.S. García-Falcón, J. Simal-Gándara, 2011, Flavonoids changes in fresh-cut onions during storage in different packaging systems, Food Chemistry 124, 652–658

- Gregorio RMP, Mercedes SGF, Jesu's SG, Ana SR, Domingos P.F.A, 2010, Identification and quantification of flavonoids in traditional cultivars of redand white onions at harvest, Journal of Food Composition and Analysis 23, 592–598
- Hassanain, A.A., Unglazed Transpired Solar Dryers for Medicinal Plants. Drying Technology, 2010. 28: p. 240-248.
- Hole C.C., R.L.K. Drew, D. Gray, 2000, Humidity and mechanical properties of onion skins, Postharvest Biology and Technology 19, 229–237
- Hole, C.C., 2001, Onion quality is only skin deep. Grower March 22, 14–15.
- Hole, C.C., Drew, R.L.K. and Gray, D., 2002, Skin characteristics and quality of onion cultivars given different nitrogen and irrigation treatments. Journal of Horticultural Science and Biotechnology 77, 191–199.
- Hossain, M.A., Amer, B. M. A. and Gottschalk, K., Hybrid Solar Dryer for Quality Dried Tomato. Drying Technology, 2008. 26(12): p. 1591-1601.
- Isenberg, F.M. and Ang, J.K., 1963, Northern Grown Onions: Curing, Storing and Inhibiting Sprouting. Cornell Extension Bulletin 1116, Cornell University, New York.
- Janjai, S., Lamlert, N., Intawee, P., Mahayothee, B., Boonrod, Y., Haewsungcharern, M., Bala, B. K., Nagle, M. and Müller, J., Solar Drying of Peeled Longan Using a Side Loading Type Solar Tunnel Dryer: Experimental and Simulated Performance. Drying Technology. 27(4): p. 595 - 605.
- Leon, M.A.a.K., S., Design and Performance Evaluation of a Solar-Assisted Biomass Drying System with Thermal Storage, .Drying Technology, 2008. 26(7): p.
- Mawa B.W., B.G. Mullinix, 2005, Moisture loss of sweet onions during curing, Postharvest Biology and Technology 35, 223–227
- Miedema, P., 1994, Bulb dormancy in onion. I. The effects of temperature and cultivar on sprouting and rooting. Journal of Horticultural Science 69, 29–39.
- Nonclercq A, L.S., CédricBoey, Laurent Lonys, Benoit Dave, Benoit Haut, Construction of a solar drying unit suitable for conservation of food and enhancement of food security in West Africa. Food Sec. , 2009. 1: p. 197–205.
- Phoungchandang, S., S. Nongsang, and P. Sanchai, The Development of Ginger Drying Using Tray Drying, Heat Pump–Dehumidified Drying, and Mixed-Mode Solar Drying. Drying Technology, 2009. 27: p. 1123–1131.
- Rathore, N.a.N.L.P., Design and development of energy efficient solar tunnel dryer for industrial drying. Clean Techn Environ Policy, 2010.

TsotsasdanMujumdar, 2011, Modern Drying Technology, Wiley.